

MEASLES	VS.	PERTUSSIS
MMR		■ DTaP/Tdap
Ro=12-18 people		Ro=12-18 people
		44 cases since November 2023
Last ND case 2011		 Fatality up to 10% in young infants
Case fatality 1-2 in 100	0	 Treated/prevented with abx if
No specific antiviral treat	atment	caught early
 PEP is vaccination w/in 		 PEP is abx (no post-exposure vaccination indicated)

10 year peaks

- 10 year peaks
- 2

MEASLES DISEASE FACTS

- Symptoms: fever, malaise, cough, coryza, conjunctivitis, Koplik spots and maculopapular rash.
 Incubation period: 7-21 days (average 12 days from exposure to illness onset)
 Uuration: Prodrome (pre-rash) lasts from 2-8 days. Rash typically lasts from 4 to 7 days. Cough can persist for

- Zweeks
 Hospitalization: 20%
 Hespitalization: 20%
 Mode of Spread: airborne, draw base insert to 4 days after rash onset.
 Susceptibility: Born in 1957 or later and unvaccinated
 Mode of Spread: airborne, droplet, secretions, fornites
 Diagnosis: a) IgM (70% positive at time of rash onset, 100% by four days post rash onset); b) acute and convalescent titers; c) viral isolation; d) PCR
 Pre-exposure vaccine efficacy: 94% one dose, 99+% two doses
 Isolation and quarantine: Yes
 Post-exposure prophylaxis; 72 hour window for vaccine but limited efficacy; 5 day window for IG but limited efficacy; 5 mode of IG b
- Treatment: Supportive



CASE DEFINITION

The following case definition for case classification of measles cases, including case classifications for importation status, has been approved by the Council of State and Territorial Epidemiologists (CSTE) and was published in 2012.[29]

Case definition for case classificat Clinical description:

An acute illness characterized by: generalized, maculopapular rash lasting ≥3 days; and temperature ≥101°F or 38.3°C; and cough, coryza, or conjunctivitis

Probable:

In the absence of a more likely diagnosis, an illness that meets the clinical description with: no epidemiologic linkage to a laboratory-confirmed measles case; and noncontributory or no measles laboratory testing. Confirmed:

Confirmed: An acute febrile rash illness with: isolation of measles virus-from a clinical specimen; or detection of measles virus-specific nucleic acid-from a clinical specime using polymerase chain reaction; or igG seroconversion or a significant rise in measles immunoglobulin G antibody using any evaluated and validated method; or a positive serologic test for measles immunoglobulin M antibody; or direct epidemiologic linkage to a case confirmed by one of the methods above.

5

PROTECT YOUR STAFF

Make sure all staff are appropriately vaccinated against measles.

Make sure staff are fit-tested for N95 masks and have them available for use in the event of a suspect measles case. (Because it is airborne, a regular surgical mask will not fully protect a person from contracting or passing along measles)

EDUCATE PATIENTS AND IMPROVE EARLY

Educate established patients who are delaying vaccination about the risk of non-vaccination and travel. Ask about upcoming travel plans.

Ask patients to call ahead before using walk-in clinic or emergency department services and collect basic information at the first opportunity: reason for visit, recent possible exposures (especially international travel), and vaccination status.

Use secure online portals to allow families to submit photos of rash illness to assess for characteristics.

7

KNOW HOW TO DIAGNOSE MEASLES

Know when to test for measles. Please use this flow chart.

Be aware of the distinguishing features of measles rash versus other rash illnesses, as well as how this rash appears on a variety of skin tones.

Screen patients for additional explanations for rash illness (dermatological reactions to recent antibiotic use are commonly mistaken for measles, but without proper travel history and testing, may be erroneously diagnosed when measles infection is responsible for the rash.)

Use the proper test for measles: collect a PCR swab at a minimum and consider a blood test, if practical. (Both of these may also be useful in checking for other diseases that are on the differential diagnosis. People being screened for measles should also be screened for other common/seasonal respiratory diseases such as COVID-19, Influenza, Strep infection, etc.) In general, IgM tests alone for many diseases are not able to confirm a clinical diagnosis and PCR should be collected whenever applicable.

8

LIMIT EXPOSURE TO YOUR OTHER PATIENTS AND STAFF

Have receptionists ask patients measles screening questions at intake. If patients have symptoms of measles (febrile rash) and/or recent travel abroad, **room the patient as soon as possible after check-in**.

Have staff working with suspect measles patients use N-95 masks. Other patients and individuals may use surgical masks, since N-95 masks will be of limited use without a prior fit test.

Use a negative pressure room, if available.

Sanitize any rooms or space that a suspect or confirmed measles case has been and do not use the room for a minimum of **TWO HOURS** after its use.

Consider implementing drive-up testing or have contingency plans for testing patients outdoors or in their vehicle when weather allows.



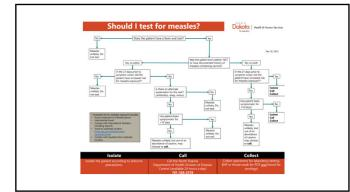
			_
			-

_

_

_

10



11

NORTH DAKOTA STATE IMMUNIZATION LAW

23-07-17.1. Inoculation required before admission to school.

- 1. All students through grade 12 must meet a minimum number of required immunizations prior to school entrance.
- These apply to public, private, and homeschooled students, as well as child care facilities.
- These apply to pullic, pilvate, and homeschoold suberits, as were as clinic care radiutes.
 According to ND Century Code, each institutional authority and district superintendent is legally responsible for excluding non-compliant students.
 The school district and individual school employees may be liable for harm to students injured if a non-compliant student is allowed to attend school and spreads a vaccine-preventable disease to compliant students as a result of the employees' failure to comply with state immunization laws.
- In addition, DPI can impose sanctions on schools that do not exclude non-compliant students (\$1000 penalty per occurrence).

	Number of Required Doses			
Vaccine Type	Kindergarten – Grade 6	Grades 7-10	Grade 11-12	
DTaP/DTP/DT/Tdap/Td	5	5	5	
Hepatitis B	3	3	3	
IPV/OPV	4	4	4	
MMR	2	2	2	
Varicella (Chickenpox)	2	2	2	
Meningococcal (MCV4)	0	1	2	
Tdap	0	1	1	

WHY SCHOOL VACCINES ARE IMPORTANT

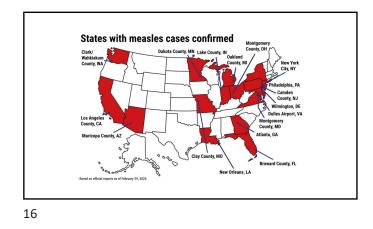
Measles

- Each case of measles can infect up to 18 susceptible people, making it one of the most contagious diseases.
- Measles is a very serious illness. In recent outbreaks, nearly half of children have required hospitalization.
- For every 1000 measles cases, 1-2 will die.
 Over 100,000 people, mostly children, die from measles every year
 The Herd Immunity Threshold for measles is 95%
- 68 confirmed measles case DAG 20 May 24, 2017 Dec Mreach Querrent effect

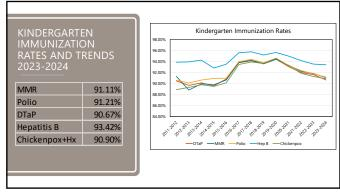
14

MEASLES IN THE UNITED STATES

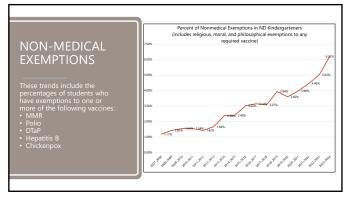
 As of March 7, 2024, a total of 45 measles cases were reported by 17 jurisdictions: Arizona, California, Florida, Georgia, Illinois, Indiana, Louisiana, Maryland, Michigan, Minnesota, Missouri, New Jersey, New York City, Ohio, Pennsylvania, Virginia, and Washington.




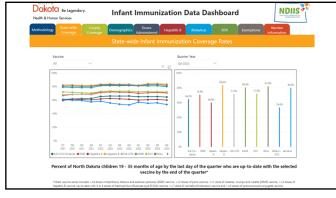




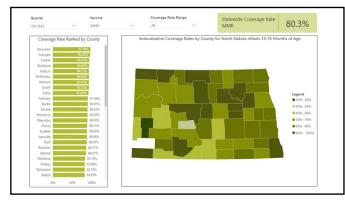














ACTION ITEMS

- Schools and daycares:
- Know the vaccination status of the children in your care
- Hospitals and clinics:
- Be prepared to identify and contain measles
- Families and communities:
- Get vaccinated! Especially before daycare, school, and travel

SPECIAL CIRCUMSTANCES FOR MMR

- MMR is routinely given at 12 months old, with a second dose at 4-6 years old
- MMR may be given as early as 6-11 months, but this dose must be repeated after 12 months (for a total of three doses)
- Children under 6 months cannot receive MMR
- One dose of MMR vaccine is about 90% effective, the second dose is over 97% effective (a person may seroconvert after one dose)
- Doses need to be spaced at least 28 days apart and given at least 28 days after any other live vaccine
- The second dose may be given as early as 28 days after the first the 4 to 6 year recommendation is for practical purposes and to fit with the US schedule+catch kids entering kindergarten

22

PERTUSSIS AKA "WHOOPING COUGH"

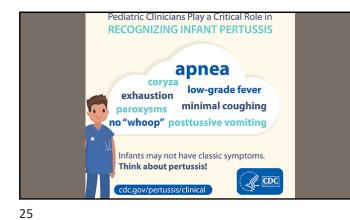
- Bordatella pertussis
- Not to be confused with parapertussis
- Respiratory infection
- Year round, late summer/autumn peak
- Cyclic incidence, 5-10 year peaks
- Incubation period 4-21 days (7-10 avg)

23

Early Symptoms

- Coryza (runny nose)
- Low-grade fever
- Mild coughApnea in babies
- Late Symptoms
- Late Symptoms
- Paroxysms (fits) of coughInspiratory "whoop" (gasp)
- Post-tussive emesis (coughing that causes gagging/vomiting)
- Other sequelae of extreme coughing fits
- Cyanosis (turning blue)





IMMUNIZATION TO PREVENT PERTUSSIS





CASE DEFINITION (2020)

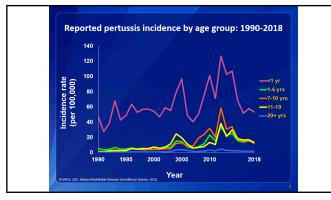
Clinical Criteria

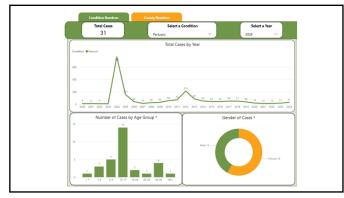
	Laboratory Criteria
ikely	• Confirmatory laboratory
lasting	evidence:

- In the absence of a more likely diagnosis, a cough illness lasting ≥2 weeks, with at least one of the following signs or symptoms: clinical specimen
- Paroxysms of coughing; OR
- Inspiratory whoop; OR
- Post-tussive vomiting; OR
- Isolation of *B. pertussis* from a Positive Polymerase Chain Reaction (PCR) for *B. pertussis*
- Epidemiologic Linkage
- Apnea (with or without cyanosis) Contact with a laboratoryconfirmed case of pertussis

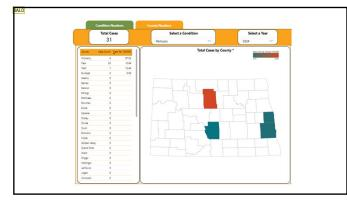
28

CASE DEFINITION (CONTINUED) Case Classification • AND Probable In the absence of a more likely diagnosis, illness meeting the clinical criteria Contact with a laboratory confirmed case (epidemiologic linkage) Confirmed Committee Acute cough illness of any duration, with Isolation of *B. pertussis* from a clinical specimen OR PCR positive for *B. pertussis* NOTE: IgM is not diagnostic; for pertussis • OR Illness with cough of any duration, with At least one of the following signs or symptoms: Paroxysms of coughing; or Inspiratory whoop; or Post-tussive vomiting; or Apnea (with or without cyanosis) 29









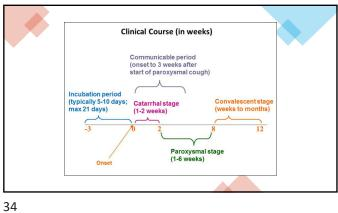




Slide 32

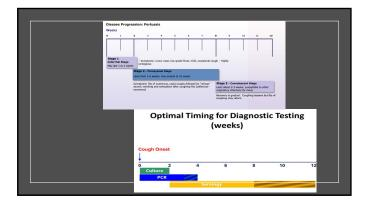
BALO Can we release county when it is only one case?

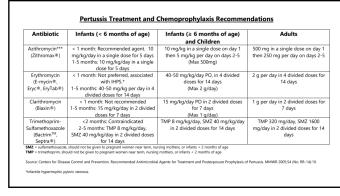
Berg, Abbi L., 2024-03-11T19:48:32.273














CASE INVESTIGATION - WHAT DOES HHS DO?

- Confirm that the known or suspected case meets the pertussis case definition or is highly suspected.
- Obtain basic clinical information available at the time of the interview; follow-up to assess cough duration for case classification is not needed.
- For infant cases <4 months of age or cases requiring hospitalization, more detailed information on the clinical course, hospitalization, and mother's Tdap vaccination history and case's DTaP vaccination history should be obtained.
- Ensure that the case has been recommended to receive antibiotic treatment if it is <21 days since cough onset

37

IDENTIFY HIGH-RISK CONTACTS

- High-risk contacts definition: those at highest risk of severe dz or of transmitting to others who are at risk for severe disease, including:
- Infants (under 12mo), especially <4mo and those w/o hx of DTaP</p>
- Pregnant women in third trimester
- People who care for or live with infants
- All who attend or work at childcare setting w/ infants or pregnant woman in 3rd trimester

38

LOWER RISK CONTACTS

- Non-pregnant staff and students at childcare facility/school setting
- PEP is not necessarily needed, but contacts should be advised to monitor for symptoms for 21 days and seek care asap if early symptoms (cold-like) develop

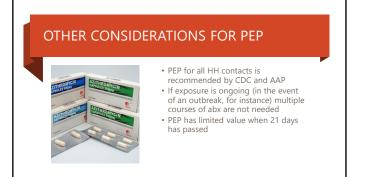
EXPOSED HEALTHCARE WORKERS

- If unmasked exposure occurred:
- Contact may be offered PEP
- Contact may self-monitor for symptoms for 21 days
- Guidance should consider the patient population served by HCW (PEP and exclusion are preferred if working with high-risk patients.)
- HAI/ICN should be notified/consulted

40

WHO NEEDS PEP?

- All HH contacts
- Infants under 12 months old
- People with pre-existing health conditions
- People who are in contact with high-risk people
- Especially those who work in a NICU, prenatal care, child care
- Potentially more individuals, in the event of an outbreak



EXCLUSION (ISOLATION OF CASE)

 Cases should be excluded until they've been on abx for 5 days or until 21 days after their cough began



43

OUT	BREAKS/LETTERS
<u>Setting</u>	Criteria Needed for Letter
Child Care	1 case: chemoprophylaxis should be recommended for the smallest setting possible (i.e. if children are in separate rooms)
Elementary School by classroom	1 case
Middle School by grade	At least 2 cases
High School by grade	At least 2 cases
Group Activities with fewer than 20 participants	1 case
Group Activities with more than 20 participants	At least 2 cases or prolonged contact in an enclosed space.
Sports Activities	If activity involves close, prolonged contact in an enclosed space or if sharing of water bottles is common.

44

POST-TEST

- Post-test
- Nurses interested in continuing education credit, visit Successfully complete the five-question post-test to receive your certificate: <u>https://ndhealth.co1.qualtrics.com/jfe/form/SV_51p23PYHh24Lm2</u> <u>W</u>
- Credit for this session will not expire until April 9, 2024.
- This presentation will be posted to our website: <u>www.hhs.nd.gov/immunizations</u>

Dakota | Health & Human Services

STAFF MEMBERS

folly Howell, MPH	Phone: 701-328-4556	Mary Woinarowicz, MA	Phone: 701-328-2404
Nrector	Email: <u>mahowell@nd.gov</u>	NDIIS Manager	Email: mary.woinarowicz@nd.gov
lbbi Berg, MPH	Phone: 701-328-3324	Allison Dykstra, MS	Phone: 701-328-2420
/FC/Quality Improvement Manager	Email: <u>alberg@nd.gov</u>	NDIIS Coordinator	Email: <u>adykstra@nd.gov</u>
Viranda Baumgartner	Phone: 701-328-2035	Ronda Kercher	Phone: 701-226-1379
/FC/QI Coordinator (West)	Email: mlbaumgartner@nd.gov	NDIIS Data Admin	Email: <u>rkercher@nd.gov</u>
Ally Schweitzer, MHA	Phone: 701-541-7226	Melissa Anderson	Phone: 701-328-4169
/FC/QI Coordinator (East)	Email: aschweitzer@nd.gov	NDIIS Data Quality Coordinator	Email: melissa.Anderson@nd.gov
Danni Pinnick, MPH	Phone: 701-239-7169	Andrew Bjugstad, MPH	Phone: 701-955-5140
mmunization Surveillance Coordinator	Email: <u>dpinnick@nd.gov</u>	Adult Immunization Coordinator	Email: <u>abjugstad@nd.gov</u>
lenny Galbraith	Phone: 701-328-2335	Immunization Admin Assistant	Phone: 701-328-3386
Adult Immunization Manager	Email: jgalbraith@nd.gov		Email:
Gristen Vetter	Phone: 701-955-5375	Lynde Monson	Phone:
Adult Immunization Coordinator	Email: <u>kristenvetter@nd.gov</u>	CDC Public Health Advisor	Email: <u>lyndemonson@nd.gov</u>
			Dakota Health & Human Servi

46

